

© 2022 American Psychological Association ISSN: 0003-066X

https://doi.org/10.1037/amp0001005

Loneliness Before and During the COVID-19 Pandemic: A Systematic Review With Meta-Analysis

Mareike Ernst¹, Daniel Niederer², Antonia M. Werner^{1, 3}, Sara J. Czaja⁴, Christopher Mikton⁵,

Anthony D. Ong^{4, 6}, Tony Rosen⁷, Elmar Brähler¹, and Manfred E. Beutel¹

¹ Department of Psychosomatic Medicine and Psychotherapy, University Medical Center of the Johannes Gutenberg-University Mainz ² Department of Sports Medicine and Exercise Physiology, Institute of Occupational, Social and Environmental Medicine,

Goethe University Frankfurt

³ Department of Psychology, Goethe University Frankfurt

⁴ Division of Geriatrics and Palliative Medicine, Weill Cornell Medicine

⁵ Department of Social Determinants of Health, Division of Healthier Populations, World Health Organization, Geneva, Switzerland

⁶ Department of Psychology, Cornell University

⁷ Department of Emergency Medicine, Weill Cornell Medicine/New York-Presbyterian Hospital



The COVID-19 pandemic and measures aimed at its mitigation, such as physical distancing, have been discussed as risk factors for loneliness, which increases the risk of premature mortality and mental and physical health conditions. To ascertain whether loneliness has increased since the start of the pandemic, this study aimed to narratively and statistically synthesize relevant high-quality primary studies. This systematic review with meta-analysis was registered at PROSPERO (ID CRD42021246771). Searched databases were PubMed, PsycINFO, Cochrane Library/Central Register of Controlled Trials/EMBASE/CINAHL, Web of Science, the World Health Organization (WHO) COVID-19 database, supplemented by Google Scholar and citation searching (cutoff date of the systematic search December 5, 2021).

Mareike Ernst ^[] https://orcid.org/0000-0003-4952-9717 Daniel Niederer ^[] https://orcid.org/0000-0002-7690-5418 Antonia M. Werner ^[] https://orcid.org/0000-0002-4150-354X Anthony D. Ong ^[] https://orcid.org/0000-0002-5032-667X Elmar Brähler ^[] https://orcid.org/0000-0002-2648-2728 Manfred E. Beutel ^[] https://orcid.org/0000-0003-1743-0042

This research did not receive any specific grant from funding agencies in the public, commercial, or not-for-profit sectors. Mareike Ernst is funded by a grant from the MZPG CONNECT Early Career Program of the Mainz Research Center for Mental Health. Tony Rosen's participation has been supported by a Paul B. Beeson Emerging Leaders Career Development Award in Aging from the National Institute on Aging (K76 AG054866). We thank Lorena Cascant Ortolano, librarian at the departmental library of the University Medical Center Mainz, for her help in designing the search strategy. The authors have no conflict of interest to disclose.

Mareike Ernst played a lead role in conceptualization, project administration, and writing of original draft, and an equal role in data curation and writing of review and editing. Daniel Niederer played a lead role in formal analysis, supporting role in conceptualization, validation, writing of original draft, and writing of review and editing, and an equal role in data curation and methodology. Antonia M. Werner played a supporting role in methodology, writing of original draft, and writing of review and editing, and an equal role in data curation, validation, and visualization. Sara J. Czaja played a supporting role in conceptualization, data curation, and writing of review and editing. Christopher Mikton played a supporting role in conceptualization, data curation, writing of original draft, and writing of review and editing, and an equal role in methodology. Anthony D. Ong played a supporting role in conceptualization and writing of review and editing, and an equal role in data curation. Tony Rosen played a supporting role in conceptualization and writing of review and editing, and an equal role in data curation. Elmar Brähler played a supporting role in conceptualization, data curation, supervision, validation, and writing of review and editing. Manfred E. Beutel played a lead role in conceptualization and supervision, and a supporting role in writing of original draft and writing of review and editing.

Underlying data and code are available via the Open Science Framework: https://osf.io/fp732.

The data are available at https://osf.io/fp732/?view_only=fb52159 e65a245b89be6021286f65e7d

The experimental materials are available at https://osf.io/fp732/? view_only=fb52159e65a245b89be6021286f65e7d

The preregistered design is available at https://www.crd.york.ac.uk/ prospero/display_record.php?RecordID=246771

Correspondence concerning this article should be addressed to Mareike Ernst, Department of Psychosomatic Medicine and Psychotherapy, University Medical Center of the Johannes Gutenberg-University Mainz, Untere Zahlbacher Street 8, Mainz 55131, Germany. Email: Mareike.Ernst@unimedizin-mainz.de

ERNST ET AL.

Summary data from prospective research including loneliness assessments before and during the pandemic were extracted. Of 6,850 retrieved records, 34 studies (23 longitudinal, 9 pseudolongitudinal, 2 reporting both designs) on 215,026 participants were included. Risk of bias (RoB) was estimated using the risk of bias in non-randomised studies—of interventions (ROBINS-I) tool. Standardized mean differences (SMD, Hedges' g) for continuous loneliness values and logOR for loneliness prevalence rates were calculated as pooled effect size estimators in random-effects meta-analyses. Pooling studies with longitudinal designs only (overall N = 45,734), loneliness scores (19 studies, SMD = 0.27 [95% confidence interval = 0.14–0.40], Z = 4.02, p < .001, $I^2 = 98\%$) and prevalence rates (8 studies, logOR = 0.33 [0.04–0.62], Z = 2.25, p = .02, $I^2 = 96\%$) increased relative to prepandemic times with small effect sizes. Results were robust with respect to studies' overall RoB, pseudolongitudinal designs, timing of prepandemic assessments, and clinical populations. The heterogeneity of effects indicates a need to further investigate risk and protective factors as the pandemic progresses to inform targeted interventions.

Public Significance Statement

This synthesis of international research with a focus on longitudinal study designs shows small, but robust increases in loneliness during the COVID-19 pandemic across gender and age groups. As loneliness jeopardizes mental and physical health, these findings indicate that public health responses to the continuing pandemic should include monitoring of feelings of social connectedness and further research into risk and protective factors.

Keywords: COVID-19, loneliness, mental health, pandemic, social isolation

Supplemental materials: https://doi.org/10.1037/amp0001005.supp

Even before the COVID-19 pandemic, social isolation and loneliness were becoming major public health and policy concerns, largely due to their serious impact on longevity, mental and physical health, and well-being (Fried et al., 2020; Holt-Lunstad et al., 2015; Leigh-Hunt et al., 2017). The pandemic and the attendant measures to contain it have made the issues of social isolation and loneliness even more salient (Gruber et al., 2021; Holt-Lunstad, 2021). Since its outbreak, many countries around the world have enacted shelter-in-place and physical distancing orders, travel bans, and switched to remote work and education resulting in fewer social contacts (i.e., greater social isolation), which may in turn have increased loneliness. Social isolation and loneliness, though related, are distinct concepts: "social isolation" is the objective state of having a small network of kin and nonkin relationships and thus few or infrequent interactions with others. Some studies have found only weak correlations between social isolation and loneliness (Steptoe et al., 2013; Tanskanen & Anttila, 2016): Socially isolated people are not necessarily lonely (in fact, solitude describes a positive valuation) and vice versa. By contrast, "loneliness" is the painful feeling-or "social pain"-that results from a discrepancy between the quantity (e.g., number of social contacts per day) and/or the quality (referring to the subjective experience of characteristics such as affection, intimacy, or conflict) of their desired and actual social connections (Cacioppo et al., 2014; Perlman & Peplau, 1981).

In the pandemic context, the distinction between social isolation and loneliness is especially important as many

people have fewer contacts, but not all of them feel lonely. This is because loneliness is related to factors other than social isolation, including temporally stable characteristics of the individual (Mund et al., 2020) and their environment such as personality traits, need for contact and expectations of relationships (Qualter et al., 2015), physical and mental health, and cultural norms (Gierveld et al., 2018; Lim et al., 2020). These variables can explain why the pandemic does not affect everyone similarly. For instance, an investigation of the German population showed that extraverted individuals reported greater increases in loneliness during the pandemic (Entringer & Gosling, 2021).

However, it remains unclear whether loneliness has increased overall since the pandemic started (e.g., Killgore et al., 2020; Sutin et al., 2020). Studies have reported stable (Peng & Roth, 2021; Sibley et al., 2020), as well as increases (Kovacs et al., 2021; Macdonald & Hülür, 2021) and decreases (Bartrés-Faz et al., 2021) in loneliness levels. Beyond a potential impact of the duration of restrictions (Bartrés-Faz et al., 2021), sample- and design-specific effects may account for these heterogeneous findings. A 2021 systematic review and meta-analysis of changes in mental health, focusing on longitudinal studies and natural experiments with prepandemic comparisons, found no evidence of increase in loneliness (based on three studies; Prati & Mancini, 2021). A more recent systematic review, which included neither a meta-analysis nor a metaregression (Buecker & Horstmann, 2021), found that longitudinal studies mainly reported increases in loneliness.



Mareike Ernst

The present study aims to shed light on the question of whether there were changes in loneliness in the context of the COVID-19 pandemic by updating the evidence and combining a systematic review with a meta-analysis of high-quality studies. The systematic review includes studies with longitudinal (prospective studies repeatedly assessing the same sample) or pseudolongitudinal design (cross-sectional surveys of different samples, using the same measures) which include a prepandemic assessment. The meta-analysis pools longitudinal studies only. Regarding types of assessment, the focus was on loneliness defined as a painful subjective feeling. The primary aim of the study was to ascertain whether overall levels and prevalence rates of loneliness changed since the start of the pandemic. The secondary aim was to explore statistical predictors of the change in a metaregression, including studylevel variables such as design, sample mean age, gender distribution, and risk of bias (RoB). The study protocol was registered before conducting the search.

Method

Search Strategy and Inclusion and Exclusion Criteria

Throughout the systematic review, the latest preferred reporting items for systematic reviews and meta-analyses (PRISMA) guidelines were followed (Page et al., 2021). Articles had to fulfill the following inclusion criteria: (a) address the current SARS-CoV-2/COVID-19 pandemic, (b) report participants' responses on loneliness measures, and (c) contain at least one prepandemic assessment (cutoffs for regional onset were 12/2019 for Asia and Oceania, 01/2020 for North America, Europe, and Africa, and 02/2020 for South America) and one assessment during the pandemic. Only longitudinal and pseudolongitudinal designs were included. Studies using retrospective assessments (e.g., participantreported changes in loneliness since the start of lockdown), studies published before 2019, non-full-text articles, articles not reporting original research, and articles in languages other than German, English, Spanish, French, Italian, or Chinese were excluded. No further restrictions were placed on the setting, target population, and study design.

Information Sources

The following electronic databases were searched: PubMed, PsycINFO, the Cochrane Library/Cochrane Central Register of Controlled Trials, Web of Science, and the COVID-19 database of the World Health Organization (WHO; comprising also PubMed and PsycINFO plus Elsevier, a gray literature database, ICTRP, LILACS, Medline, and the Preprint-Servers BioRxiv and MedRxiv, Scielo, and SSRN). The search terms are included in Supplemental Material I. The COVID-19 part of the search strategy was adapted from that developed by the working group for evidence-based medicine within the German working group for medical librarianship (Arbeitsgemeinschaft für medizinisches Bibliothekswesen e.V.). The search was supplemented by other sources (citation searching, Google Scholar, websites of governments/organizations such as the USA's National Institutes of Health, U.K.'s National Institute for Health Research, and German Institute for Economic Research).

Study Selection

Articles that did not fit the inclusion criteria were excluded after screening the abstract and title. The remaining relevant full-text records were screened for eligibility. This step was conducted independently by four members of the research group (postdoctoral/senior researchers with previous experience conducting reviews and/or meta-analyses, three psychologists [two full professors] and one medical doctor [assistant professor]). Discrepancies were resolved through discussion. Senior researchers (mathematician and medical doctor/psychologist, full professors) verified the eligibility of included studies.

Data Collection

The following information was extracted by the same four members of the research group: (a) authors; (b) year of publication; (c) country/region; (d) study type (longitudinal/ pseudolongitudinal); (e) participants' age; (f) gender/sex proportions; (g) type of study population (e.g., general or clinical population, including both individuals with mental health and physical health conditions); (h) measure to assess of loneliness; (i) unadjusted levels of loneliness (M, SD) and/or proportions of lonely participants (N, %) including cutoffs for dichotomized data; (j) factors associated with changes in loneliness; (k) restriction measures and duration of restriction measures at the time the assessment of loneliness was



Daniel Niederer

conducted during the pandemic; (1) time between pre- and during-pandemic assessment; and (m) sample size (for prepandemic and during-pandemic assessment). When information about restrictions at the time of assessment was insufficient, further information was sought online. When information on the main outcome was insufficient, the authors of the studies were contacted for additional information. There were six such cases in all of which additional information was provided.

Method for Assessing Risk to Internal Validity/Risk of Bias

Bias domains included in the risk of bias in nonrandomised studies-of interventions (ROBINS-I) tool Handbook for (Cochrane *Systematic* Reviews of Interventions version 6.2, 2021, Chapter 25, Section 4) were used. RoB was rated with regard to confounding, selection of participants, classification of interventions (for this study: clarity regarding time of assessment, extent of restrictions), deviation from intended intervention (for this study: adherence to restrictions), missing data, measurement of outcomes, and selection of reported result/effect estimate. For each study and domain, the RoB was independently rated by two authors as "low," "moderate," or "serious." Their assessments were merged. For use in sensitivity analyses and metaregression, an overall RoB rating was constructed (≥1 "serious" rating in any domain resulted in a "serious" overall RoB; overall "low" RoB was only present when all domains were rated "low" risk; otherwise, overall risk was considered "moderate"). RoB across studies was estimated by funnel plots/graphs, both using the standard error of the observed outcomes as predictors. Tests of potential funnel plot asymmetry were performed using Egger's regression and Begg and Mazumdar's rank correlation for continuous outcomes

and using Kendall's Tau rank correlation test for dichotomous outcomes. The R-based program jamovi (The jamovi project (2021), Version 1.0.7.0) was used for funnel plotting and funnel plot skewness estimation analyses.

Summary Measures/Method of Synthesis

For all data pooling, random-effects meta-analyses were modeled. The main analyses included only original studies with longitudinal designs. For interval- or pseudo-intervalscaled outcomes (continuous loneliness scores), weighted standardized mean differences (Hedges' g) were used as effect size estimators. For binary outcomes (prevalence of loneliness), logarithmized odds ratios were calculated and used for data pooling. Effect sizes were interpreted following Cohen (1992), that is, d = 0.2 is generally considered a small, d = 0.5 a medium, and d = 0.8 a large effect. For both pooling analyses, mean effect sizes and their 95% confidence intervals (CIs) were calculated; summary estimates were displayed using Forest plots. To ascertain the results' robustness, a series of sensitivity analyses were performed (a) including only studies with no "serious" or "critical" overall RoB rating, (b) combining longitudinal and pseudolongitudinal study designs, (c) incorporating prepandemic assessments that overlapped with the date cutoffs specified above, and (d) excluding clinical populations. This was done for continuous data using the same methodological approach for data pooling as for the main analyses.

For all effect calculations, values from the prepandemic assessment were contrasted with assessments obtained during the pandemic. To test for overall effects, *Z* statistics at a 5% alpha-error-probability level were calculated for all quantitative comparisons. Between-effects heterogeneity was assessed using restricted maximum-likelihood I^2 and Tau² statistics. To detect outliers at the study level, studentized residuals and Cook's distances were used. Outliers were Bonferroni corrected with two-sided α threshold = 0.05. Analyses were performed using the meta analysis jamovi R (MAJOR) package for jamovi.

Due to considerable between-effects heterogeneity, an exploratory metaregression was modeled. Independent variables included as follows: (a) the duration of restrictions when the assessment was conducted (days), (b) age (mean; decades), (c) time between the two assessments (months), (d) sex/gender (% women), (e) sample type (0 = no clinical sample, 1 = clinical sample), (f) study type (0 = longitudinal, 1 = pseudolongitudinal), (g) assessment of loneliness (0 = validated scale, 1 = author-developed item(s)), (h) studies' overall RoB (0 = moderate, 1 = serious), and (i) extent of restrictions at time of assessment (0 = soft, 1 = hard). The latter categories were defined in line with previous research (e.g., Plümper & Neumayer, 2022; soft restrictions: recommendations, ongoing provision of nonessential services while prohibitions of larger gatherings can apply; hard restrictions: stay-



Antonia M. Werner

at-home orders with few exceptions, provision of essential services only). If restrictions had changed over the course of the study assessment and/or differed between regions, those most characteristic of study period and region (i.e., implemented in most places most of the time) were considered. The dependent variable was the effect size for loneliness (continuous). If both a longitudinal and a pseudolongitudinal design were reported, data from the former were used. For the regression model, a syntax for statistical product and service solutions (IBM SPSS) was used (David B. Wilson; Meta-Analysis Modified Weighted Multiple Regression; MATRIX procedure Version 2005.05.23). Inverse variance-weighted random intercepts and fixed slopes regression models were calculated. Homogeneity analysis (Q and p values), metaregression estimates (95% CIs and p values), and Z statistics were calculated. The regression used a backward selection of predictors (regressors with the highest significance levels were removed from the model in a stepwise way unless their removal implied a decrease of >10% in explained variance; backward selection was terminated once only statistically significant regressors remained in the model or a relevant increase in heterogeneity was observed [i.e., nonsignificant Cochrane's Q]). Underlying data and code are available via the Open Science Framework: https://osf.io/fp732.

Results

Study Selection

The flowchart in Figure 1 displays the search and selection process. The initial search resulted in 6,850 records through database and register searching (WHO COVID-19 database = 3,116, PubMed/MEDLINE = 1,779, PsycINFO = 369, Web of Science = 1,201, Cochrane Library/Central Register of Controlled Trials = 385). Duplicate records were removed following several steps as suggested by

Bramer et al. (2016). Steps 1 and 2 were conducted automatically with Endnote X9.3.1; for the next steps, one author manually checked for duplicate records. After removal of duplicates (n = 3,094), and records not matching all inclusion criteria or fulfilling exclusion criteria, respectively, in title and abstract screening (n = 3,672), full texts of 84 remaining records were assessed for eligibility. There were three studies for which the author group at first arrived at different ratings, equaling an agreement of 96.4% before the discussion. Fiftysix studies were excluded due to inadequate measurement (n =17; e.g., assessment of social withdrawal instead of loneliness), because there was only one loneliness assessment (n = 13), and/or because the earliest available assessment had been conducted after the regional onset of the pandemic (n = 26;for some studies, multiple reasons applied, see Supplemental Material II). Four studies' "prepandemic" assessment overlapped with the cutoffs (their details are included in Supplemental Material IV). The two longitudinal studies reporting continuous values were included in sensitivity analyses. Peerreviewed articles were supplemented by additional studies identified via other methods aimed at detecting relevant gray literature, leading to the inclusion of four more publications. Following continuous screening during the revision process, we later added two more studies published after the initial search to include the most recent, relevant research. In total, 34 articles met the eligibility criteria. Two studies could not be included in the meta-analyses: Lippke et al. (2021) due to the use of different instruments assessing loneliness before and during the pandemic and Entringer et al. (2020) because the study reported on a sample that was analyzed and expanded in another publication (Entringer & Gosling, 2021) which we included instead.

Study Characteristics of Included Studies

Table 1 provides a summary of the main information extracted from the 34 eligible articles, totaling 215,026 participants. Most investigations were conducted in central/western Europe (n = 23) or the USA and Canada (n = 8). There were more longitudinal (n = 23) than pseudolongitudinal studies (n = 9). Two articles reported both. Many investigated the general population, with n = 13 focusing on middle-aged and/or older adults and n = 6 on younger people (e.g., adolescents, university students). Specific populations sampled included individuals with cancer or other chronic health conditions (n = 2), caregivers (n = 1), male participants of a well-being intervention (n = 1), or individuals with mental disorders (n = 1).

The most commonly used questionnaires assessing loneliness were the 20-item University of California, Los Angeles (UCLA) loneliness scale (Russell et al., 1980) or its short forms (n = 18), especially the three-item version (Hughes et al., 2004), followed by the six-item de Jong Gierveld loneliness scale (n = 6; Gierveld & Tilburg, 2006). Six studies used



Sara J. Czaja

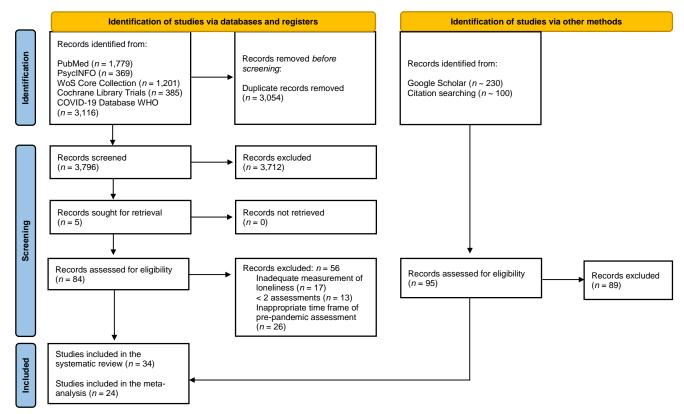
self-created items or adaptations of other measures [(Positive and Negative Affect Schedule (PANAS), Center for

Epidemiological Studies Depression (CES-D)]. Of the studies reporting comparisons of loneliness prepandemic and during pandemic, only one reported an overall decrease, 18 reported an overall increase, and eight reported no change. In two cases, changes depended on the coding of the outcome (continuous vs. binary, Herrera et al., 2021) or applied only to one aspect of loneliness (i.e., of the de Jong Gierveld scale, van der Velden et al., 2021).

Increases in loneliness were found both in younger participant groups, such as students (Beutel et al., 2021; Elmer et al., 2020; Entringer & Gosling, 2021; Rogers et al., 2021) and in older participant groups, such as community cohorts of senior citizens (Heidinger & Richter, 2020; Krendl & Perry, 2021; Wong et al., 2020). Within samples, both lower age (Bu et al., 2020; Entringer et al., 2020; Niedzwiedz et al., 2021) and higher age (Bierman & Schieman, 2020) were identified as risk factors. Other variables associated with changes in loneliness included participants' living situation or relationship status, gender, and mental health. Women were more likely to report increases in loneliness than men (Entringer & Gosling, 2021; Entringer et al., 2020; Niedzwiedz et al., 2021;

Figure 1

Study Selection: PRISMA 2020 Flow Diagram for Systematic Reviews Including Searches of Databases, Registers, and Other Sources for the Present Study



Note. PRISMA = Preferred Reporting Items for Systematic Reviews and Meta-Analyses; WHO = World Health Organization. See the online article for the color version of this figure.

6

	tion.
	Associa
	~
	ogica
ers.	/chol
sh	Ps.
ildi	ц
ŋd	rica
ied	me
all	2
its	the
of	Чg
ne	no
ľ. 0	thr
0	80
ion	st
ciat	nur
SO	le
As	vhc
cal	I. V
. <u>5</u> 0	rt o
ð	par
/ch	E.
Ps	ent
an	content i
ц.	ŭ
me	this
A	Se
the	reus
by	£0
ied	sts
Ę	uest
'Tig	ba
(do	Ŋ.
S	t aı
it i	pn
men	ost,
cui	S
qо	no
his	l at
F	
	rec
	shared
	be shared
	be sh
	may be sh
	nt may be sh
	may be sh

 Table 1

 Studies Reporting About Loneliness Before and During the Pandemic Meeting Inclusion Criteria of the Systematic Review

t, duration rictions at ndemic hent	(8-47)	51-108)	5-11)	-2 to 48)	16-45)	(9-45)	18–113)	(0-39)	(0-39)	[8-78)	75-196)	80-140)	10–18)	ntinues)
Current extent, duration (days) of restrictions at during-pandemic assessment	Hard, 32 (18–47)	Soft, 80 (51–108)	Soft, 8 (5–11)	Hard, 23 (–2 to 48)	Hard, 31 (16–45)	Hard, 32 (19–45)	Soft, 66 (18–113)	Hard, 25 (10–39)	Hard, 25 (10–39)	Hard, 48 (18–78)	Hard, 136 (75–196)	Soft, 110 (80–140)	Soft, 14 (10–18)	(table continues)
Months between be- fore- and during- pandemic assessment	12	24	9	28	L	36	36	18	18	11.5	∞	36	6	
Reported changes in loneliness	→	\$	←	←	÷	←	←	n/a	n/a	←	$\uparrow \text{(binary} \\ \text{outcome)}; \leftrightarrow \\ \text{(continuous} \\ \text{outcome)}$	←	\$	
Loneliness prevalence prepandemic vs. during pandemic (%)	n/a	п/а	59.9 vs. 65.5	n/a	n/a	n/a	n/a	6 vs. 6	7.75 vs. 7.6	n/a	43 vs. 47.8	9 vs. 13.7	n/a	
Loneliness continuous prepandemic vs. during pandemic (M, SD)	3.74 (1.17) vs. 3.52 (0.9)	1.35 (0.68) vs. 1.38 (0.78)	2.09 (1.11) vs. 2.26 (1.16)	4.35 (1.65) vs. 5.03 (1.99)	1.69 (0.49) vs. 1.81 (0.48)	3 (2.28) vs. 5.2 (2.57)	1.96 (0.73) vs. 2.69 (0.86)	n/a	n/a	1.61 (0.55) vs. 1.73 (0.6)	1.06 (2.77) vs. 1.11 (1.61)	n/a	1.44 (0.6) vs. 1.44 (0.59)	
Loneliness measure	UCLA 3-item loneliness scale	Previously validated single item	Own single item (frequency, past month)	UCLA 3-item loneliness scale	UCLA 9-item loneliness scale	UCLA 3-item loneliness scale	UCLA 3-item loneliness scale	Own single item (frequency of loneliness, past 4 weeks)	Own single item (frequency, past 4 weeks)	6-item De Jong Gierveld Ioneliness scale	UCLA 3-item loneliness scale	6-item De Jong Gierveld Ioneliness scale	4 items derived from the UCLA loneliness scale	
Women (%) ^b	65	54.5; 53.1	48.7; 48.6	51.8; 49.8	21.7	n/a	60.93	54.2	55	59	69.8	50	47.5; 47.3	
Age (<i>M</i> ; <i>SD</i> if available) ^b	55.7 (7.3)	48.03 (17.57); 45.99 (17.77)	41.97	n/a	n/a	n/a	52.64 (13.54)	99	50	73 (8.17)	72.65; 71.59	63	67.13 (2.00)	
Study type	Longitudinal	Pseudolongitudinal	Longitudinal	Pseudolongitudinal	Contains both	Longitudinal	Longitudinal	Longitudinal	Longiudinal	Pseudolongitudinal	Longitudinal	Longitudinal	Longitudinal	
Sample (N) ^b	1,604	2,516; 2,503	2,477; 2,446	31,064; 60.341	212	36,470; 3,599	6,010	517	7,527	418; 435	721	5,434; 4,609	1,034; 1,071	
Population	General public (community cohort)	General public (community cohort)	Working population	General public (community cohort)	Un	General public (community cohort)	General public (community cohort)	Cancer patients/ survivors (community cohort)	General public (community cohort, oversampled caregivers)	Older adults (community cohort)	General public, oversampled >80 years	General public (community cohort >40 years)	Older adults (community cohort)	•
Authors and country/region	Bartrés-Faz et al. (2021) Spain	Beutel et al. (2021) Germany	Bierman and Schieman (2020) Canada	Bu et al. (2020) U.K.	Elmer et al. (2020) Switzerland	Entringer et al. (2020) ^a Germany	Entringer and Gosling (2021) Germany	Gallagher et al. (2021) U.K.	Gallagher and Wetherell (2020) U.K.	Heidinger and Richter (2020) Austria	Herrera et al. (2021) Chile	Huxhold and Tesch-Römer (2021) Germany	Kivi et al. (2021) Sweden	

LONELINESS BEFORE AND DURING THE COVID-19 PANDEMIC

This document is copyrighted by the American Psychological Association or one of its allied publishers.	Content may be shared at no cost, but any requests to reuse this content in part or whole must go through the American Psychological Association.

 Table 1 (continued)

Current extent, duration (days) of restrictions at during-pandemic assessment	Soft, 78 (63–92)	Soft, 43 (28–58)	Hard, 46 (1–90)	Soft, 95 (80–109)	Hard, 25 (11–39)	Soft, 96 (81–110)	Soft, 95 (70–130)	Hard, 36 (33–38)	Hard, 80 (73–86)	Hard, 42 (21–62)	Soft, 115 (74–156)	Soft, 44 (29–59)	Hard, 20 (13–26)	Hard, 10 (1–19) (table continues)	AUTO VUINNINUU JUN
Curre (days) du	So	So	Hai	Sc	Hai	So	Sc	Hai	Hai	Hai	Sof	So	Hai	Hai (<i>to</i>	:
Months between be- fore- and during- pandemic assessment	12	6	б	22	7.5	Ŷ	L	24	24	70	48	15	٢	Q	
Reported changes in loneliness	←	←	\$	n/a	←	←	n/a	¢	\$	←	\$	←	←	¢	
Loneliness prevalence prepandemic vs. during pandemic (%)	n/a	n/a	n/a	n/a	n/a	n/a	n/a	7.45; 7.76	19 vs. 27	n/a	n/a	n/a	n/a	n/a	
Loneliness continuous prepandemic vs. during pandemic (M, SD)	2.69 (0.49) vs. 2.82 (0.38)	5.14 (2.49) vs. 6.05 (2.83)	42.11 (10.06) vs. 42.98 (9.87)	2.24 (0.67) vs. 1.95 (1.22)	19.78 (12.32) vs. 29.24 (18.19)	3.09 (0.51) vs. 4.62 (1.85)	1.49 (0.56)/1.49 (0.52) vs. 1.56 (0.57)	п/а	n/a	2.04 (2.02) vs. 2.26 (1.83)	1.5 (0.45) vs. 1.5 (0.44)	1.8 (0.8) vs. 2 (0.8)	1.3 (0.47) vs. 1.44 (0.53)	5.1 (1.05) vs. 5.07 (1.1)	
Loneliness measure	20-item UCLA loneliness scale	UCLA 3-item loneliness scale	20-item UCLA loneliness scale	Prepandemic: ULS-8; during pandemic: adapted single item from CES-D	Own construction from adaptation of PANAS items	UCLA 3-item loneliness scale	UCLA 3-item loneliness scale	Own single item (frequency, past 4 weeks)	Own single item (frequency, past week)	6-item De Jong Gierveld Ioneliness scale	11-item scale derived from the UCLA loneliness scale	NIH adult social relationship scales	UCLA 3-item loneliness scale	Sense of belonging instrument	
Women (%) ^b	38	54.3	50; 35.4	48.4; 47.4	37.4	0	65	52.1; 52	48.2	6	53	50	49.9	66.6; 64.9	
Age (<i>M</i> ; <i>SD</i> if vailable) ^b	27.6	75.2 (6.86)	21 5	19.33 (2.27); 24.22 (3.61)	71.49 (4.90)	69.1 (9.68); 69 (8.53)	12.4 (1.07); 13 (1.04)	49.5° 5	70; 82	56.1 (13.2) ²	63.12 (7.46); 66.87 (7.46)	60 (14.5)	15.5	51.7 (13.0)	
Study type	Longitudinal	Longitudinal	Longitudinal	Pseudolongitudinal	Longitudinal	Pseudolongitudinal	Contains both	Pseudolongitudinal	Longitudinal	Longitudinal	Longitudinal	Longitudinal	Longitudinal	Pseudolongitudinal	
Sample (N) ^b	189	93	97; 99	363; 175	66	68; 145	303; 280/ 930; 314	22,823; 10,977	137	1,517	1,141	1,996	407	1,003 (each)	
Population	General public (university research participant pool)	Older adults (previously participants in lab experiment)	University students	University students	Older adults (community cohort)	Older men (participating in intervention study)	Adolescents	General public (community cohort)	Older adults (community cohort)	General public with/ without mental illness (case-control cohorts)	Older adults (community cohort >50 years)	General public (patient register)	Adolescents (community cohort)	General public (community cohort)	
Authors and country/region	Kovacs et al. (2021) USA	Krendl and Perry (2021) USA	Lau et al. (2021) England	Lippke et al. (2021) ^a Germany	Macdonald and Hülür (2021) Switzerland	McGrath et al. (2021) Ireland	Mueller et al. (2021) USA	Niedzwiedz et al. (2021) U.K.	Okely et al. (2020) Scotland	Pan et al. (2021) Netherlands	Peng and Roth (2021) USA	Philpot et al. (2021) USA	Rogers et al. (2021) USA	Sibley et al. (2020) General public USA (community	

ERNST ET AL.

8

Content may be shared at no cost, but any requests to reuse this content in part or whole must go through the American Psychological Association. This document is copyrighted by the American Psychological Association or one of its allied publishers.

Table 1 (continued)

Population	Sample (N) ^b	Study type	Age (M; SD if available) ^b	Women (%) ^b	Loneliness measure	continuous prepandemic vs. during pandemic (M, SD)	Loneliness prevalence prepandemic vs. during pandemic (%)	Reported changes in loneliness	Months between be- fore- and during- pandemic assessment	Current extent, duration (days) of restrictions at during-pandemic assessment
Older adults (community cohort	4,887	Longitudinal	70.11 (9.46)	53.3	UCLA 3-item loneliness scale	n/a	34 vs. 36	n/a	24	Soft, 101 (71–131)
Community cohorts >60 vears)	514; 538	Pseudolongitudinal	Median 67 (IQR 9, 520) ^c	54.3	UCLA 3-item loneliness scale	3.51 (0.99) vs. 4.67 (1.65)	n/a	←	60	Soft, 70 (62–78)
General public	3,000 (each)	Pseudolongitudinal	n/a	n/a	UCLA 3-item loneliness scale	0.35 vs.0.35	15.5 vs. 15.3	\$	12	Soft, 101 (95–106)
General public (community cohort)	4,084	Longitudinal	45	50.7	6-item De Jong Gierveld Ioneliness scale	6.90 (1.42) vs. 7.05 (1.34)	n/a	↑ (for emotional loneliness)	96	Soft, 97 (82–111)
Older adults (community cohort >65 years)	1,502	Longitudinal	22	49	6-item De Jong Gierveld Ioneliness scale	Social loneliness: 0.95 (1.15) vs. 1.17 (1.20) Emotional loneliness: 0.48 (0.91) vs. 0.97 (0.97)	'n/a	÷	7	Hard, 65 (54–76)
University students	443	Longitudinal	22.8 (3.3)	77	UCLA 3-item loneliness scale	3.89 (2.73) vs. 5.89 (2.69)	n/a	←	11	Soft, 95 (81–109)
Wong et al. (2020) Older adults with Hong Kong chronic health conditions	583	Longitudinal	70.9 (6.1)	72.6	6-item De Jong Gierveld loneliness scale	1.6 (1.85) vs. 2.9 (2.46)	40.5 vs. 70.1	←	18	Soft, 67 (37–96)

statements, denial of the majority of positive statements, Stone (2020): for each item: response option "often." N/A = not applicable; CES-D = Center for Epidemiological Studies Depression; NIH = National Institute of Health; PANAS = Positive and Negative Affect Schedule; UCLA = University of California, Los Angeles; ULS-8 = University of California Los Angeles Loneliness Scale. et al. (2021): ≥ 6 , Niedzwiedz et al. (2021): "often" lonely; Steptoe and Di Gessa (2021): ≥ 5 ; Wong et al. (2020): no loneliness: 0-4, severe loneliness: 2-4, severe loneliness: 5-6; Huxhold and Tesch-Römer (2021): Affirmation of the majority of negative

^a These studies could not be included in the meta-analyses and metaregression. ^bReport of two numbers indicates differences in pre-Aduring-pandemic samples. ^c Age was assessed during pandemic.

LONELINESS BEFORE AND DURING THE COVID-19 PANDEMIC



Christopher Mikton

Philpot et al., 2021; Wong et al., 2020). Those who lived alone (Bartrés-Faz et al., 2021; Heidinger & Richter, 2020; Huxhold & Tesch-Römer, 2021; McGrath et al., 2021; Okely et al., 2020; Stolz et al., 2021; Wong et al., 2020) and/or were single during the pandemic (Huxhold & Tesch-Römer, 2021; Stone, 2020) were particularly at risk for higher levels of loneliness compared to prepandemic assessments. Lastly, increased loneliness was associated with mental disorders (Pan et al., 2021) and distress, for example, anxiety and depression symptoms (Bierman & Schieman, 2020; Gallagher et al., 2021; Gallagher & Wetherell, 2020; Herrera et al., 2021; Kivi et al., 2021; Okely et al., 2020; van der Velden et al., 2021).

Results of Individual Studies and Meta-Analysis

The main pooled effect estimates for the primary outcome of loneliness, based on longitudinal studies only, are displayed in Figures 2 (continuous data) and 3 (prevalence rates). Together, these analyses included 45,734 participants from four continents. The during-pandemic assessments yielded higher continuous loneliness scores than the prepandemic assessments, standardized mean differences (SMD) = 0.27 95% CI [0.14–0.40], and prevalence rates, logOR = 0.33 95% CI [0.04–0.62]. Based on the examination of the studentized residuals, robustness analyses revealed that there was no indication of outliers and according to the Cook's distances, none of the studies were overly influential.

Sensitivity Analyses

The sensitivity pooled effect estimates for the primary outcome of loneliness are displayed in Table 2 (for a visual depiction, see Supplemental Material III). The main findings of the longitudinal studies were robust against results from 14 studies with serious RoB, SMD = 0.4195% CI

[0.11–0.71], two studies with clinical populations, SMD = 0.26 95% CI [0.12–0.40], six studies with pseudolongitudinal designs, SMD = 0.30 95% CI [0.17–0.42], and two studies whose prepandemic assessment period overlapped with the prespecified date cutoffs, SMD = 0.27 95% CI [0.14–0.39].

Risk of Bias

Detailed RoB ratings are displayed in Supplemental Material V. Most studies had a serious overall RoB. For 10 studies (seven of which were included in the main analyses), RoB was rated as moderate. In summary, there were a substantial number of studies with high RoB due to confounding, whereas bias due to selective reporting of results (including effect estimates) was rare. The funnel plots (Figure 4) highlight RoB across studies (publication bias). Neither the rank correlation nor the regression tests indicated any funnel plot asymmetry for the continuous loneliness scores (Z = 0.205, p = .238 and bias = 0.311, p = .756) or prevalence values (Z = 0.236, p = .813 and Kendall's $\tau = 0.286$, p = .399).

Additional Analysis: Metaregression

Results from the supplemental metaregression analyses are reported in Supplemental Material VI. The sample mean age, studies' overall RoB, and the type of study population nonsignificantly reduced the heterogeneity of the effect size estimators for loneliness. In the final model (21 studies, $R^2 = .29$), overall RoB rating (B = -0.35 [-0.64, -0.07]) was the only significant predictor, indicating that an overall lower RoB was associated with smaller effect sizes.

Discussion

The main aim of this study was to summarize the most recent high-quality evidence for changes in loneliness in association with the COVID-19 pandemic in a systematic and rigorous way. The statistical synthesis focused on lon-gitudinal study designs. The robustness of the results was tested and predictors of change in loneliness were also explored. Based on the pooled effect sizes of 19 studies, an overall increase in loneliness since the start of the pandemic (SMD = 0.27 [0.14-0.40] for continuous measures) was found. This constitutes a small (Cohen, 1992; Ferguson, 2009) effect, which was also heterogeneous. An exploratory metaregression was modeled to statistically explain the observed variation.

The confidence in the finding that there has been an increase in loneliness—albeit small—during the pandemic is strengthened by the results of the sensitivity analyses, the inclusion of only high-quality and longitudinal research in the meta-analyses, the relatively large number of studies with a pooled sample of 45,734 participants, and the lack of any indication of publication bias.



Anthony D. Ong

Figure 2

A previous rapid review and meta-analysis (Prati & Mancini, 2021) reported small increases in mental distress (overall g = 0.17) based on longitudinal studies. It also included three studies concerning loneliness conducted in spring 2020 (Luchetti et al., 2020; Niedzwiedz et al., 2021; Tull et al., 2020), only one of which (Niedzwiedz et al., 2021) could be included in the main analyses of this review (another one (Luchetti et al., 2020) was included in a sensitivity analysis). Their synthesis showed no statistically significant change in loneliness (g = 0.12, p = .34). The present study expands on this rapid review by including more original studies from different countries with assessments later in the pandemic.

Another recent systematic review (Buecker & Horstmann, 2021), which did not synthesize its findings meta-analytically, reported based on 12 studies (three of which were included in this review (Bu et al., 2020; Heidinger & Richter, 2020; van Tilburg et al., 2020)) that most longitudinal investigations found increases in

SMD [95% CI]

Forest Plot for Reports of Continuous Loneliness Values Based on Longitudinal Original Studies

Loneliness – continuous values

Study-ID - scale

Bartrés-Faz 2021 - UCLA 3-item ⊣■⊣	-0.21 [-0.28, -0.14]
Bierman 2020 - single item	0.16 [0.10, 0.21]
Elmer 2020 - UCLA 9-item	0.25 [0.06, 0.44]
Entringer 2021b - UCLA 3-item	
Herrera 2021 - UCLA 3-item	0.03 [-0.07, 0.13]
Kivi 2021 - UCLA 4-item	0.00 [-0.09, 0.09]
Kovacs 2021 - UCLA 20-item	0.30 [0.09, 0.50]
Krendl 2021 - UCLA 3-item	0.34 [0.05, 0.63]
Lau 2021 - UCLA 20-item	0.09 [-0.19, 0.37]
Macdonald 2021 - single item	0.61 [0.32, 0.89]
Mueller 2021 - UCLA 3-item	0.12 [-0.04, 0.29]
Pan 2021 - 6-item DJG	0.11 [0.04, 0.19]
Peng 2021 - UCLA 11-item	0.00 [-0.08, 0.08]
Philpot 2021 - NIH 5-item	0.25 [0.19, 0.31]
Rogers 2021 - UCLA 3-item	0.28 [0.14, 0.42]
van der Velden 2021 - 6-item DJG	0.52 [0.48, 0.57]
van Tilburg 2020 - 6-item DJG	0.11 [0.04, 0.18]
Werner 2021 - UCLA 3-item	■→ 0.74 [0.60, 0.87]
Wong 2020 - 6-item DJG	0.60 [0.48, 0.71]
Random-Effects Model:	0.27 [0.14, 0.40]
Heterogeneity:	
¹² = 98%; Tau ² = .081 -0.5 0 0.5	1

higher values pre-pandemic I higher values during pandemic

Note. The plot depicts model fit, individual study identifier (ID), and pooled effect size estimates (standardized mean differences and corresponding 95% confidence intervals). The size of the boxes corresponds to the respective studies' (inverse variance) weighting. SMD = standardized mean differences; CI = confidence interval; DJG = De Jong Gierveld Scale.



Tony Rosen

loneliness during the pandemic, which corresponds to the present findings. Studies showing decreasing loneliness had overwhelmingly relied on prepandemic assessments conducted shortly before the implementation of physical distancing, while those with comparison data from months or years before the pandemic had observed increased loneliness during the pandemic. The present study extends previous knowledge on changes in loneliness during the pandemic; however, the observed increase needs to be interpreted with caution: On the one hand, loneliness can be considered a normal, nonpathological reaction to changing circumstances and many people experience it at some point in their lives. On the other hand, previous research has shown that particularly sustained or chronic loneliness jeopardizes mental and physical health (Cacioppo et al., 2015; National Academies of Science, Engineering, & Medicine, 2020), and the ongoing pandemic and associated restrictions could compromise lonely individuals' efforts to reconnect with others (Qualter et al., 2015).

Furthermore, the overall pooled effect in this study was small and the effect sizes reported by the individual studies were heterogeneous. The numerical values of effect size indices often provide limited understanding of the real-world significance of those effects, as even statistically small effects can be of high importance (e.g., Meyer et al., 2001). Interestingly, the most rigorous analysis (the sensitivity analyses that included only longitudinal study designs and studies with moderate RoB) showed a larger pooled effect size than the main analyses. This mirrors findings of the metaregression, in which studies' higher RoB was negatively associated with the observed effect sizes. Taken together, these results suggest that the pooled effect in the present study might underestimate effects in at-risk populations.

Log OR [95% CI]

Figure 3

Forest Plot for Reports of Prevalence Rates of Loneliness Based on Longitudinal Original Studies

Study-ID - scale		P
	Study-ID - scale	

Loneliness – prevalence

Bierman 2020 - single	em ⊢∎⊣	0.24 [0.12, 0.36]
Gallagher 2021 - single	item 🛏 😽	0.00 [-0.51, 0.51]
Gallagher 2020 - single	item 🛏	-0.02 [-0.14, 0.10]
Herrera 2021 - UCLA 3	item	0.19 [-0.01, 0.40]
Huxhold 2021 - 6-item)JG ⊢∎ ⊣	0.47 [0.35, 0.60]
Okely 2020 - single iter	· •	0.46 [-0.11, 1.02]
Steptoe 2021 - UCLA 3	item 📕	0.09 [0.00, 0.17]
Wong 2020 - 6-item DJ	Э –	1.24 [0.99, 1.48]
Random-Effects Model: Heterogeneity:	Z = 2.25 (p =.02)	0.33 [0.04, 0.62]
l² = 96%; Tau² = .15		
	-1 -0.5 0 0.5 1	1.5
In laste and second or	an an una mandancia. I biaban manualan	and the second

higher prevalence pre-pandemic I higher prevalence during pandemic

Note. The plot depicts model fit, pooled effect size estimates (log odds ratios), and the corresponding study results and identifiers (IDs). The size of the boxes corresponds to the respective studies' weighting. Log $OR = \log \log R$ ratio; CI = confidence interval; DJG = De Jong Gierveld Scale.



Elmar Brähler

The heterogeneity of effects might stem from the diversity of study characteristics included in prior research (e.g., age groups, healthy and clinical populations, regions, study designs, and loneliness measures). However, the fact that the metaregression accounted for less than a third of observed variance suggests that other factors may influence the different trajectories of loneliness in the pandemic context. As some original studies failed to report on previously identified vulnerable groups (e.g., individuals living alone), these could not be tested as predictors. Hence, more high-quality studies that assess risk and protective factors are needed so that their relevance can be assessed across samples. This is an important step to inform targeted prevention efforts.

The metaregression identified age, clinical populations, and studies' overall RoB as predictors of increases in loneliness, but only overall RoB had statistically significant effects. However, the analysis might have been underpowered as it was not possible to test all predictors of interest simultaneously. While neither of two other available reviews conducted a metaregression to explore characteristics associated with changes in loneliness (Buecker & Horstmann, 2021; Prati & Mancini, 2021), Prati and Mancini (2021) explored, using metaregression, predictors of increases in mental health symptoms during the pandemic. They found no effects of mean age, gender, or study design, either. More research is needed to better understand the mechanisms underlying observed changes in loneliness. They could include response biases such as social desirability or the perceived destigmatization of loneliness: learning that loneliness is an experience shared by many during the pandemic might make it easier to acknowledge and disclose one's social needs.

Another question that should be addressed is whether changes in loneliness are primarily driven by changes in perceived relationship quality or quantity, and if this differs according to individual characteristics or in subpopulations (e.g., age groups). As a consequence, efforts aimed at preventing or reducing loneliness could pursue different strategies. For example, individuals who are lonely because they are socially isolated and have few contacts might benefit from programs fostering exchange, ideally across different living contexts and between generations. Previous research has shown positive effects of interventions enhancing social support (such as buddy-care programs; Masi et al., 2011). Within the pandemic context, these types of interventions could be carried out digitally or within small "social-support-bubbles." Others might not feel that they have too few contacts overall, but instead be dissatisfied with their close relationships. Research has shown that people in conflictual relationships feel lonelier than those who perceive their relationships as supportive (Hsieh & Hawkley, 2018; Selcuk & Ong, 2013). As the pandemic implicates a myriad of stressors affecting relationships, interventions could target the quality of partner relationships, parent-child relationships, or other configurations in which people live together, for example, through better communication (about feelings and worries, needs for support, etc.). Further approaches at the individual level might also focus on strategies to modify maladaptive social cognitions (which Masi et al. (2011) found to be the most effective). As individuals differ with respect to their ability to adapt to new situations, some might benefit from interventions aimed at changing attitudes and expectations regarding social contacts during a pandemic (e.g., regarding availability, spontaneity, and modality).

In general, prevention and intervention programs should address particularly vulnerable groups such as older

Table 2

Outcomes of the Sensitivity Analyses

Selection criterion for inclusion in sensitivity analysis	Number of effect sizes k	SMD	95% CI	Ζ	р	I^2
No "serious" or "critical" risk of overall bias	5	0.41	[0.11, 0.71]	2.66	<.001	99%
Including pseudolongitudinal study designs	25	0.30	[0.17, 0.42]	4.71	<.001	99%
Including studies whose prepandemic assessment overlapped with the cutoffs	21	0.27	[0.14, 0.39]	4.04	<.001	98%
No clinical populations	17	0.26	[0.12, 0.40]	3.61	<.001	98%

Note. The table displays the number of effect sizes included in the analyses, homogeneity (I^2) , SMDs, their confidence intervals, and corresponding Z and p values. CI = confidence interval. SMD = standardized mean difference.



Manfred E. Beutel

individuals without internet access. Concerns have been raised about their lack of representation in large-scale, longitudinal investigations of loneliness (Dahlberg, 2021), so care must be taken to ensure that preventive measures address the needs and reach the breadth of the population instead of focusing on those who are most likely to be research participants. It should also be a research desideratum to include the most hard-to-reach members of the community.

Strengths and Limitations Including Constraints on Generality

The present study synthesized substantially more original reports than previous rapid and systematic reviews. The meta-analyses' focus on longitudinal study designs is another strength. Besides peer-reviewed publications, this review included studies identified via other sources, for example, preprint servers (but no unpublished studies). In addition to longitudinal studies, pseudolongitudinal studies were included in the narrative synthesis and in the exploratory metaregression. However, the informative value of the metaregression was still hampered by the limited number of predictors that could be tested on the basis of the available studies (which also necessitated a stepwise procedure).

The lack of control samples unaffected by the pandemic weakens possible causal inference, making it more difficult to attribute the increase in loneliness to the pandemic. Furthermore, an alternative explanation for increases in loneliness in the population was recently provided by Buecker et al. (2021) who reported linear increases in emerging adults over the last decades. The discussion of underlying period

and/or cohort effects included more flexible social (including romantic) relationships, use of communication technology, and occupational instability. At the same time, some of these trends resulting in individuals having many, but weak social ties may have particularly come into effect in the pandemic context.

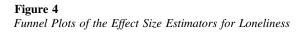
RoB assessments revealed that most original reports had a serious RoB in at least one domain, for example, regarding the measurement of loneliness (including the use of untested single items or adaptations of questionnaires originally intended to measure other constructs). Although sensitivity analyses supported the results' robustness with respect to studies' overall RoB, the metaregression suggested that it could have led to an underestimation of the magnitude of changes in loneliness.

Further, some variables could only be included in the analyses in ways that reduced the complexity of original study designs/dynamic situations: First, the duration between loneliness assessments was often a range and not a concrete number of days/months. The present analyses used the respective midpoint of this range. For the duration of pandemic-related restrictions, the same procedure was employed. Restriction measures were coded based on official mandates, however, this might have been imprecise if measures differed between regions and/or if the assessment spanned a period in which these rules changed. There was also little information available regarding participants' adherence to restrictions. Thus, in summary, the study design was not suited to determine effects of (specific) restrictions on loneliness. Furthermore, as the pandemic progressed differently around the world, we used regional cutoffs to distinguish whether study assessments had taken place before or during the pandemic, but individuals might also have been affected by restrictions outside their place of residence (e.g., travel bans). However, a sensitivity analysis confirmed the results' robustness regarding findings of studies whose "prepandemic" assessment overlapped with the introduced cutoffs.

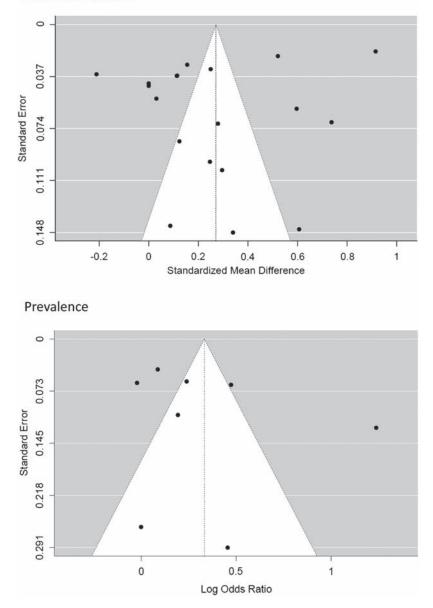
As included studies mainly derived from the U.S. and Europe, whereas South America, Asia/Oceania, and Africa were underrepresented, the present findings might not be generalizable to populations not conforming to the WEIRD (Western, educated, industrialized, rich, and democratic) stereotype (Henrich et al., 2010). Further, the original investigations might have omitted specific groups, such as immigrants not speaking the country's official language, people with mental and/or physical disabilities, and those without regular internet access, if conducted online.

Conclusion

The present study summarizes the recent research on changes in loneliness since the start of the COVID-19



Continuous values



Note. The dots represent the individual studies. Standardized mean differences are plotted against standard errors.

pandemic. The synthesis of longitudinal studies indicates increases in loneliness. However, observed effects were small and heterogeneous, suggesting that at this point in time, concerns about a "loneliness pandemic" are likely overblown. However, as loneliness constitutes a risk for premature mortality and mental and physical health, it should be closely monitored, ideally in combination with potential risk and protective factors and health outcomes to derive appropriate interventions.

References

- Bartrés-Faz, D., Macià, D., Cattaneo, G., Borràs, R., Tarrero, C., Solana, J., Tormos, J. M., & Pascual-Leone, A. (2021). The paradoxical effect of COVID-19 outbreak on loneliness. *BJPsych Open*, 7(1), Article e30. https://doi.org/10.1192/bjo.2020.163
- Beutel, M. E., Hettich, N., Ernst, M., Schmutzer, G., Tibubos, A. N., & Braehler, E. (2021). Mental health and loneliness in the German general population during the COVID-19 pandemic compared to a representative pre-pandemic assessment. *Scientific Reports*, 11(1), Article 14946. https:// doi.org/10.1038/s41598-021-94434-8

- Bierman, A., & Schieman, S. (2020). Social estrangement and psychological distress before and during the COVID-19 pandemic: Patterns of change in Canadian workers. *Journal of Health and Social Behavior*, 61(4), 398– 417. https://doi.org/10.1177/0022146520970190
- Bramer, W. M., Giustini, D., de Jonge, G. B., Holland, L., & Bekhuis, T. (2016). De-duplication of database search results for systematic reviews in EndNote. *Journal of the Medical Library Association*, 104(3), 240–243. https://doi.org/10.3163/1536-5050.104.3.014
- Bu, F., Steptoe, A., & Fancourt, D. (2020). Who is lonely in lockdown? Cross-cohort analyses of predictors of loneliness before and during the COVID-19 pandemic. *Public Health*, 186, 31–34. https://doi.org/10.1016/ j.puhe.2020.06.036
- Buecker, S., & Horstmann, K. T. (2021). Loneliness and social isolation during the COVID-19 pandemic: A systematic review enriched with empirical evidence from a large-scale diary study. *European Psychologist*, 26(4), 272–284. https://doi.org/10.1027/1016-9040/a000453
- Buecker, S., Mund, M., Chwastek, S., Sostmann, M., & Luhmann, M. (2021). Is loneliness in emerging adults increasing over time? A preregistered cross-temporal meta-analysis and systematic review. *Psychological Bulletin*, 147(8), 787–805. https://doi.org/10.1037/bu10000332
- Cochrane Handbook for Systematic Reviews of Interventions version 6.2. (J. P. T. Higgins, J. Thomas, J. Chandler, M. Cumpston, T. Li, M. J. Page, & V. A. Welch, Eds.). (2021). Cochrane. www.training.cochrane.org/ha ndbook
- Cacioppo, J. T., Cacioppo, S., & Boomsma, D. I. (2014). Evolutionary mechanisms for loneliness. *Cognition and Emotion*, 28(1), 3–21. https:// doi.org/10.1080/02699931.2013.837379
- Cacioppo, S., Grippo, A. J., London, S., Goossens, L., & Cacioppo, J. T. (2015). Loneliness: Clinical import and interventions. *Perspectives on Psychological Science*, 10(2), 238–249. https://doi.org/10.1177/ 1745691615570616
- Cohen, J. (1992). A power primer. *Psychological Bulletin*, *112*(1), 155–159. https://doi.org/10.1037/0033-2909.112.1.155
- Dahlberg, L. (2021). Loneliness during the COVID-19 pandemic. Aging & Mental Health, 25, 1161–1164. https://doi.org/10.1080/13607863.2021 .1875195
- Elmer, T., Mepham, K., & Stadtfeld, C. (2020). Students under lockdown: Comparisons of students' social networks and mental health before and during the COVID-19 crisis in Switzerland. *PLOS ONE*, 15(7), Article e0236337. https://doi.org/10.1371/journal.pone.0236337
- Entringer, T. M., & Gosling, S. D. (2021). Loneliness during a nationwide lockdown and the moderating effect of extroversion. *Social Psychological* & *Personality Science*. Advance online publication. https://doi.org/10 .1177/19485506211037871
- Entringer, T. M., Kröger, H., Schupp, J., Kühne, S., Liebig, S., Goebel, J., Grabka, M. M., Graeber, D., Kroh, M., & Schröder, C. (2020). Psychische Krise durch Covid-19? Sorgen sinken, Einsamkeit steigt, Lebenszufriedenheit bleibt stabil. In SOEPpapers on multidisciplinary panel data research (Vol. 1087). Deutsches Institut für Wirtschafts forschung (DIW).
- Ernst, M. (2022, March 19). Materials for: Loneliness before and during the COVID-19 pandemic: A systematic review with meta-analysis. http://osf .io/fp732
- Ferguson, C. J. (2009). An effect size primer: A guide for clinicians and researchers. *Professional Psychology, Research and Practice*, 40(5), 532– 538. https://doi.org/10.1037/a0015808
- Fried, L., Prohaska, T., Burholt, V., Burns, A., Golden, J., Hawkley, L., Lawlor, B., Leavey, G., Lubben, J., O'Sullivan, R., Perissinotto, C., van Tilburg, T., Tully, M., & Victor, C. (2020). A unified approach to loneliness. *Lancet*, 395(10218), Article 114. https://doi.org/10.1016/ S0140-6736(19)32533-4
- Gallagher, S., Bennett, K. M., & Roper, L. (2021). Loneliness and depression in patients with cancer during COVID-19. *Journal of Psychosocial Oncology*, 39(3), 445–451. https://doi.org/10.1080/07347332.2020.1853653

- Gallagher, S., & Wetherell, M. A. (2020). Risk of depression in family caregivers: Unintended consequence of COVID-19. *BJPsych Open*, 6(6), Article e119. https://doi.org/10.1192/bjo.2020.99
- Gierveld, J. D. J., & Tilburg, T. V. (2006). A 6-item scale for overall, emotional, and social loneliness: Confirmatory tests on survey data. *Research on Aging*, 28(5), 582–598. https://doi.org/10.1177/016402 7506289723
- Gierveld, J. J., Van Tilburg, T. G., & Dykstra, P. A. (2018). New ways of theorizing and conducting research in the field of loneliness and social isolation. In A. L. Vangelisti & D. Perlman (Eds.), *Cambridge handbook* of personal relationships (2nd revised ed.). Cambridge University Press. https://doi.org/10.1017/9781316417867.031
- Gruber, J., Prinstein, M. J., Clark, L. A., Rottenberg, J., Abramowitz, J. S., Albano, A. M., Aldao, A., Borelli, J. L., Chung, T., Davila, J., Forbes, E. E., Gee, D. G., Hall, G. C. N., Hallion, L. S., Hinshaw, S. P., Hofmann, S. G., Hollon, S. D., Joormann, J., Kazdin, A. E., Weinstock, L. M. (2021). Mental health and clinical psychological science in the time of COVID-19: Challenges, opportunities, and a call to action. *American Psychologist*, 76(3), 409–426. https://doi.org/10.1037/amp0000707
- Heidinger, T., & Richter, L. (2020). The effect of COVID-19 on loneliness in the elderly. An empirical comparison of pre-and peri-pandemic loneliness in community-dwelling elderly. *Frontiers in Psychology*, 11, Article 585308. https://doi.org/10.3389/fpsyg.2020.585308
- Henrich, J., Heine, S. J., & Norenzayan, A. (2010). The weirdest people in the world? *Behavioral and Brain Sciences*, 33(2–3), 61–83. https:// doi.org/10.1017/S0140525X0999152X
- Herrera, M. S., Elgueta, R., Fernández, M. B., Giacoman, C., Leal, D., Marshall, P., Rubio, M., & Bustamante, F. (2021). A longitudinal study monitoring the quality of life in a national cohort of older adults in Chile before and during the COVID-19 outbreak. *BMC Geriatrics*, 21(1), Article 143. https://doi.org/10.1186/s12877-021-02110-3
- Holt-Lunstad, J. (2021). A pandemic of social isolation? World Psychiatry, 20(1), 55–56. https://doi.org/10.1002/wps.20839
- Holt-Lunstad, J., Smith, T. B., Baker, M., Harris, T., & Stephenson, D. (2015). Loneliness and social isolation as risk factors for mortality: A meta-analytic review. *Perspectives on Psychological Science*, 10(2), 227– 237. https://doi.org/10.1177/1745691614568352
- Hsieh, N., & Hawkley, L. (2018). Loneliness in the older adult marriage: Associations with dyadic aversion, indifference, and ambivalence. *Journal* of Social and Personal Relationships, 35(10), 1319–1339. https://doi.org/ 10.1177/0265407517712480
- Hughes, M. E., Waite, L. J., Hawkley, L. C., & Cacioppo, J. T. (2004). A short scale for measuring loneliness in large surveys: Results from two population-based studies. *Research on Aging*, 26(6), 655–672. https:// doi.org/10.1177/0164027504268574
- Huxhold, O., & Tesch-Römer, C. (2021). Einsamkeit steigt in der Corona-Pandemie bei Menschen im mittleren und hohen Erwachsenenalter gleichermaßen deutlich. DZA aktuell.
- Killgore, W. D. S., Cloonan, S. A., Taylor, E. C., & Dailey, N. S. (2020). Loneliness: A signature mental health concern in the era of COVID-19. *Psychiatry Research*, 290, Article 113117. https://doi.org/10.1016/j .psychres.2020.113117
- Kivi, M., Hansson, I., & Bjälkebring, P. (2021). Up and about: Older adults' well-being during the COVID-19 pandemic in a Swedish Longitudinal Study. *The Journals of Gerontology: Series B*, 76(2), e4–e9. https:// doi.org/10.1093/geronb/gbaa084
- Kovacs, B., Caplan, N., Grob, S., & King, M. (2021). Social networks and loneliness during the COVID-19 pandemic. *Socius: Sociological Research for a Dynamic World*, 7, Article 237802312098525. https:// doi.org/10.1177/2378023120985254
- Krendl, A. C., & Perry, B. L. (2021). The impact of sheltering in place during the COVID-19 pandemic on older adults' social and mental well-being. *The Journals of Gerontology: Series B*, 76(2), e53–e58. https://doi.org/10 .1093/geronb/gbaa110

- Lau, J. F., Shariff, R., & Meehan, A. (2021). Are biased interpretations of ambiguous social and non-social situations a precursor, consequence or maintenance factor of youth loneliness? *Behaviour Research and Therapy*, 140, Article 103829. https://doi.org/10.1016/j.brat.2021.103829
- Leigh-Hunt, N., Bagguley, D., Bash, K., Turner, V., Turnbull, S., Valtorta, N., & Caan, W. (2017). An overview of systematic reviews on the public health consequences of social isolation and loneliness. *Public Health*, 152, 157–171. https://doi.org/10.1016/j.puhe.2017.07.035
- Lim, M. H., Eres, R., & Vasan, S. (2020). Understanding loneliness in the twenty-first century: An update on correlates, risk factors, and potential solutions. *Social Psychiatry and Psychiatric Epidemiology*, 55(7), 793– 810. https://doi.org/10.1007/s00127-020-01889-7
- Lippke, S., Fischer, M. A., & Ratz, T. (2021). Physical activity, loneliness, and meaning of friendship in young individuals—A mixed-methods investigation prior to and during the COVID-19 pandemic with three cross-sectional studies. *Frontiers in Psychology*, 12, Article 617267. https://doi.org/10.3389/fpsyg.2021.617267
- Luchetti, M., Lee, J. H., Aschwanden, D., Sesker, A., Strickhouser, J. E., Terracciano, A., & Sutin, A. R. (2020). The trajectory of loneliness in response to COVID-19. *American Psychologist*, 75(7), 897–908. https:// doi.org/10.1037/amp0000690
- Macdonald, B., & Hülür, G. (2021). Well-being and loneliness in swiss older adults during the COVID-19 pandemic: The role of social relationships. *The Gerontologist*, 61(2), 240–250. https://doi.org/10.1093/geront/ gnaa194
- Masi, C. M., Chen, H. Y., Hawkley, L. C., & Cacioppo, J. T. (2011). A metaanalysis of interventions to reduce loneliness. *Personality and Social Psychology Review*, 15(3), 219–266. https://doi.org/10.1177/ 1088868310377394
- McGrath, A., Murphy, N., & Richardson, N. (2021). The impact of the COVID-19 pandemic on the wellbeing of Irish Men's Shed members. *Health Promotion International*, 36(4):1007–1019. https://doi.org/10 .1093/heapro/daaa113
- Meyer, G. J., Finn, S. E., Eyde, L. D., Kay, G. G., Moreland, K. L., Dies, R. R., Eisman, E. J., Kubiszyn, T. W., & Reed, G. M. (2001). Psychological testing and psychological assessment. A review of evidence and issues. *American Psychologist*, 56(2), 128–165. https://doi.org/10.1037/0003-066X.56.2.128
- Mueller, M. K., Richer, A. M., Callina, K. S., & Charmaraman, L. (2021). Companion animal relationships and adolescent loneliness during COVID-19. *Animals: An Open Access Journal from MDPI*, 11(3), Article 885. https://doi.org/10.3390/ani11030885
- Mund, M., Freuding, M. M., Möbius, K., Horn, N., & Neyer, F. J. (2020). The stability and change of loneliness across the life span: A meta-analysis of longitudinal studies. *Personality and Social Psychology Review*, 24(1), 24–52. https://doi.org/10.1177/1088868319850738
- National Academies of Science, Engineering, and Medicine. (2020). Social isolation and loneliness in older adults: Opportunities for the health care system. National Academies Press.
- Niedzwiedz, C. L., Green, M. J., Benzeval, M., Campbell, D., Craig, P., Demou, E., Leyland, A., Pearce, A., Thomson, R., Whitley, E., & Katikireddi, S. V. (2021). Mental health and health behaviours before and during the initial phase of the COVID-19 lockdown: Longitudinal analyses of the UK Household Longitudinal Study. *Journal of Epidemiology and Community Health*, 75(3), 224–231. https://doi.org/10.1136/je ch-2020-215060
- Okely, J. A., Corley, J., Welstead, M., Taylor, A. M., Page, D., Skarabela, B., Redmond, P., Cox, S. R., & Russ, T. C. (2020). Change in physical activity, sleep quality, and psychosocial variables during COVID-19 lockdown: Evidence from the Lothian Birth Cohort 1936. *International Journal of Environmental Research and Public Health*, 18(1), Article E210. https://doi.org/10.3390/ijerph18010210
- Page, M. J., McKenzie, J. E., Bossuyt, P. M., Boutron, I., Hoffmann, T. C., Mulrow, C. D., Shamseer, L., Tetzlaff, J. M., Akl, E. A., Brennan, S. E.,

Chou, R., Glanville, J., Grimshaw, J. M., Hrobjartsson, A., Lalu, M. M., Li, T., Loder, E. W., Mayo-Wilson, E., McDonald, S., Moher, D. (2021). The PRISMA 2020 statement: An updated guideline for reporting systematic reviews. *BMJ (Clinical Research Ed.)*, *372*(71), Article n71. https://doi.org/10.1136/bmj.n71

- Pan, K. Y., Kok, A. A. L., Eikelenboom, M., Horsfall, M., Jörg, F., Luteijn, R. A., Rhebergen, D., Oppen, P. V., Giltay, E. J., & Penninx, B. W. J. H. (2021). The mental health impact of the COVID-19 pandemic on people with and without depressive, anxiety, or obsessive-compulsive disorders: A longitudinal study of three Dutch case-control cohorts. *The Lancet. Psychiatry*, 8(2), 121–129. https://doi.org/10.1016/S2215-0366 (20)30491-0
- Peng, S., & Roth, A. R. (2021). Social isolation and loneliness before and during the COVID-19 pandemic: A longitudinal study of US Adults over 50. *The Journals of Gerontology: Series B*. Advance online publication. https://doi.org/10.1093/geronb/gbab068
- Perlman, D., & Peplau, L. A. (1981). Toward a social psychology of loneliness. In R. Gilmour & S. Duck (Eds.), *Personal relationships* (Vol. 3, pp. 31–56). Academic Press.
- Philpot, L. M., Ramar, P., Roellinger, D. L., Barry, B. A., Sharma, P., & Ebbert, J. O. (2021). Changes in social relationships during an initial "stayat-home" phase of the COVID-19 pandemic: A longitudinal survey study in the U.S. Social Science & Medicine, 274, Article 113779. https:// doi.org/10.1016/j.socscimed.2021.113779
- Plümper, T., & Neumayer, E. (2022). Lockdown policies and the dynamics of the first wave of the Sars-CoV-2 pandemic in Europe. *Journal of European Public Policy*, 29(3) 321–341. https://doi.org/10.1080/ 13501763.2020.1847170
- Prati, G., & Mancini, A. D. (2021). The psychological impact of COVID-19 pandemic lockdowns: A review and meta-analysis of longitudinal studies and natural experiments. *Psychological Medicine*, 51(2), 201–211. https:// doi.org/10.1017/S0033291721000015
- Qualter, P., Vanhalst, J., Harris, R., Van Roekel, E., Lodder, G., Bangee, M., Maes, M., & Verhagen, M. (2015). Loneliness across the life span. *Perspectives on Psychological Science*, 10(2), 250–264. https://doi.org/ 10.1177/1745691615568999
- Rogers, A. A., Ha, T., & Ockey, S. (2021). Adolescents' Perceived Socio-Emotional Impact of COVID-19 and Implications for Mental Health: Results From a U.S.-Based Mixed-Methods Study. *The Journal of Adolescent Health*, 68(1), 43–52. https://doi.org/10.1016/j.jadohealth.2020.09.039
- Russell, D., Peplau, L. A., & Cutrona, C. E. (1980). The revised UCLA loneliness scale: Concurrent and discriminant validity evidence. *Journal of Personality and Social Psychology*, 39(3), 472–480. https://doi.org/10 .1037/0022-3514.39.3.472
- Selcuk, E., & Ong, A. D. (2013). Perceived partner responsiveness moderates the association between received emotional support and all-cause mortality. *Health Psychology*, 32(2), 231–235. https://doi.org/10.1037/ a0028276
- Sibley, C. G., Greaves, L. M., Satherley, N., Wilson, M. S., Overall, N. C., Lee, C. H. J., Milojev, P., Bulbulia, J., Osborne, D., Milfont, T. L., Houkamau, C. A., Duck, I. M., Vickers-Jones, R., & Barlow, F. K. (2020). Effects of the COVID-19 pandemic and nationwide lockdown on trust, attitudes toward government, and well-being. *American Psychologist*, 75(5), 618–630. https://doi.org/10.1037/amp0000662
- Steptoe, A., & Di Gessa, G. (2021). Mental health and social interactions of older people with physical disabilities in England during the COVID-19 pandemic: A longitudinal cohort study. *The Lancet. Public Health*, 6(6), e365–e373. https://doi.org/10.1016/S2468-2667(21)00069-4
- Steptoe, A., Shankar, A., Demakakos, P., & Wardle, J. (2013). Social isolation, loneliness, and all-cause mortality in older men and women. *Proceedings of the National Academy of Sciences of the United States of America*, 110(15), 5797–5801. https://doi.org/10.1073/pnas.1219686110
- Stolz, E., Mayerl, H., & Freidl, W. (2021). The impact of COVID-19 restriction measures on loneliness among older adults in Austria. *The*

European Journal of Public Health, 31(1), 44–49. https://doi.org/10.1093/ eurpub/ckaa238

- Stone, L. (2020, September 23). Loneliness during the COVID-19 pandemic. Institute for Family Studies. Retrieved July 02, 2021, from https://ifstudies .org/blog/loneliness-during-the-covid-19-pandemic
- Sutin, A. R., Luchetti, M., & Terracciano, A. (2020). Has loneliness increased during COVID-19? Comment on "Loneliness: A signature mental health concern in the era of COVID-19." *Psychiatry Research*, 291, Article 113295. https://doi.org/10.1016/j.psychres.2020.113295
- Tanskanen, J., & Anttila, T. (2016). A prospective study of social isolation, loneliness, and mortality in Finland. *American Journal of Public Health*, 106(11), 2042–2048. https://doi.org/10.2105/AJPH.2016.303431
- The jamovi project. (2021). *jamovi* (Version 1.6) [Computer Software]. Retrieved from https://www.jamovi.org
- Tull, M. T., Edmonds, K. A., Scamaldo, K. M., Richmond, J. R., Rose, J. P., & Gratz, K. L. (2020). Psychological outcomes associated with stay-athome orders and the perceived impact of COVID-19 on daily life. *Psychiatry Research*, 289, Article 113098. https://doi.org/10.1016/j .psychres.2020.113098
- van der Velden, P. G., Hyland, P., Contino, C., von Gaudecker, H. M., Muffels, R., & Das, M. (2021). Anxiety and depression symptoms, the recovery from symptoms, and loneliness before and after the COVID-19 outbreak among the general population: Findings from a Dutch

population-based longitudinal study. *PLoS One*, *16*(1), Article e0245057. https://doi.org/10.1371/journal.pone.0245057

- van Tilburg, T. G., Steinmetz, S., Stolte, E., van der Roest, H., & de Vries, D. H. (2020). Loneliness and mental health during the COVID-19 pandemic: A study among Dutch older adults. *The Journals of Gerontol*ogy: Series B, 76(7), e249–e255. https://doi.org/10.1093/geronb/gbaa111
- Werner, A. M., Tibubos, A. N., Mülder, L. M., Reichel, J. L., Schäfer, M., Heller, S., Pfirrmann, D., Edelmann, D., Dietz, P., Rigotti, T., & Beutel, M. E. (2021). The impact of lockdown stress and loneliness during the COVID-19 pandemic on mental health among university students in Germany. *Scientific Reports*, 11(1), Article 22637. https://doi.org/10 .1038/s41598-021-02024-5
- Wong, S. Y. S., Zhang, D., Sit, R. W. S., Yip, B. H. K., Chung, R. Y., Wong, C. K. M., Chan, D. C. C., Sun, W., Kwok, K. O., & Mercer, S. W. (2020). Impact of COVID-19 on loneliness, mental health, and health service utilisation: A prospective cohort study of older adults with multimorbidity in primary care. *The British Journal of General Practice*, 70(700), e817– e824. https://doi.org/10.3399/bjgp20X713021

Received August 19, 2021 Revision received February 22, 2022

Accepted March 18, 2022